Ergoldsbacher E58 flat pantile and **E58 MAX**[®]







Over a billion sold.

Ergoldsbacher E58 flat pantile also available in the large E58 MAX® format.

Germany's favourite clay pantile, the Ergoldsbacher E58 flat pantile, and the

E58 MAX[®] are particularly resistant to rain thanks to their interlocking head and feet as well as genuine interlocking double sides. Their large interlocking tolerance makes them considerably easier to lay. The Ergoldsbacher E58 MAX[®] offers the advantage of 20% greater coverage.

Additional measures required when laying Ergoldsbacher E58 flat pantiles and E58 MAX® in accordance with basic DDH regulations, recommended roof pitch: 20°, minimum roof pitch: 10°.

Increased requirements					
<u>Use</u> of the attic storey, particularly for residential purposes	Construction * Special roof designs (e.g. butterfly roofs) * Long rafters * Complex roof structures (e.g. with dormers, roof channels etc.)	Climatic conditions * Exposed location * Extreme sites * Areas with heavy snow * Windy areas * Particular weather conditions			

Roof pitch in degrees (rafter pitch)	No additional increased requirements	One additional increased requirement	Two additional increased requirements	Three additional increased requirements
≥ 20 ⁰		Roofing membrane	Roofing membrane	Overlapping or interlocking underlay
≥ 14 ⁰	Roofing membrane	Roofing membrane	Overlapping underlay	Welded or glued underlay
≥ 10 ⁰	Rainproof roofing membrane	Rainproof roofing membrane	Rainproof roofing membrane	Waterproof roofing membrane


The additional measures described in the table are minimum requirements. Where the requirements are particularly high and/or there are specific, difficult conditions on site, a more effective additional measure must be used (see data sheet for roofing membranes, table 1, DDH regulations). More effective additional measures can always be used instead of the minimum measures.







Standard hip cap





Ridae link slidina tile

Ridge link tile

Standard tile





DIN EN 1304 roof-tile norm. slight variations in colour. Ridge link ventilation







Ridge link tile



Ridge link double

















available:

(No. of tiles/m² depends on roof pitch and snow load)

Snow guard tile







Aluminium sanitary ventilator

g			
Technical da	_	8 prox. 26.0 x 42.0	E 58 MAX ® approx. 29.0 x 46.5
Cover length range:		34.0 cm prox. 33.8-34.3 cm	Ø 38.5 cm approx. 38.1-38.8 cm
Average cover width:	арр	orox. 20.2 cm	approx. 22.7 cm
Quantity required per	· m²: app	orox. 14.5 tiles	approx. 11.5 tiles
Weight per tile:	арр	orox. 3.1 kg	approx. 3.7 kg
Weight per m ² incl. batt in accordance with DIN		prox. 0.55 kN/m ²	approx. 0.55 kN/m ²
Real weight:	app	prox. 45 kg/m ²	approx. 42.5 kg/m ²

Like all Ergoldsbacher clay roof tiles, the Ergoldsbacher flat pantile E58 and the E58 MAX® tiles exceed the quality requirements set out in the

our separate brochure for the first ever self-

ERLUS LOTUS (

cleaning clay roof.

Ergoldsbacher roof tiles are natural building materials through and through. This is also evident from the fact that the individual tiles display

Given that the regulations and roofing traditions vary throughout Europe, our manufacturer's instructions should be given priority when you lay the tiles.

The sizes and weights given are nominal values. Owing to changes in the raw materials and varying shrinkage characteristics, it is not always possible to prevent deviations. It is therefore advisable to check the dimensions of the roof before laying the tiles.

Occasional imperfections are an inherent part of the production/transportation process and do not affect the quality of the roof tiles.

This brochure was last updated in June 2008. We reserve the right to make changes to the models and colours available.

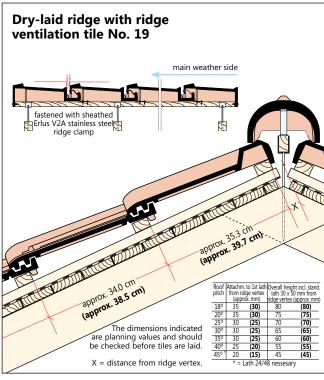
The following non-ceramic accessories are also

Metal E 58 pantile \cdot Ridge and ridge lath holders \cdot Aluminium clamps for ridge and hip tiles · Starter and end plates · Skylights with glass (copper or colourcoated red/grey, 42/52 cm) · Erlus roof walkway system (colour-coated aluminium) · Erlus aluminium snow quard system · Erlus aluminium sanitary ventilator (125 mm) \cdot Plastic thermal adapters \cdot Erlus aluminium antenna outlet

These are just a few of the accessories available. Please request our accessories brochure!

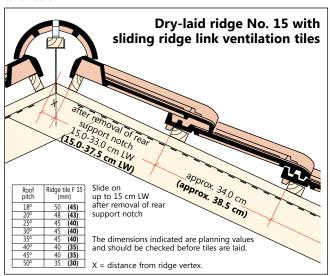
The Ergoldsbacher E58 flat pantile is available in natural red, red engobed, copper brown engobed, Brazil brown engobed, e'cotta engobed, anthracite engobed, rustic engobed, special maroon engobe, special root timber engobe, special diamond black engobe and special cobalt blue engobe as well as in Lotus red, Lotus brown and Lotus black.

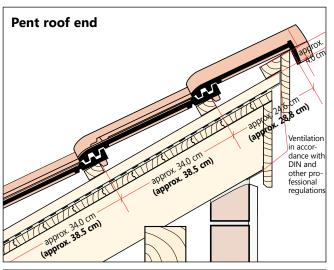
The Ergoldsbacher E58 MAX® is available in natural red, red engobed, copper brown engobed, anthracite engobed, special maroon engobe, special diamond black engobe, special cobalt blue engobe, special titanium silver engobe and special royal green engobe as well as in Lotus red, Lotus brown and Lotus black.

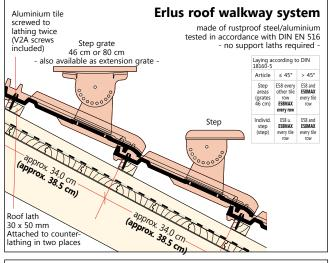


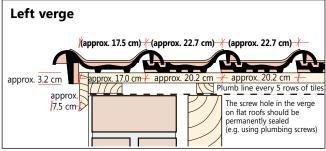
The CAD drawings are produced to scale.
The scale shown here is 1:10 for the E58 Flat Pantile.
(E58 MAX® x 1.14) Using a photocopier, enlarge the drawings by 200% (218% for the E58 MAX®) to obtain a scale of 1:5.
All drawings are also available on the Internet at www.erlus.com

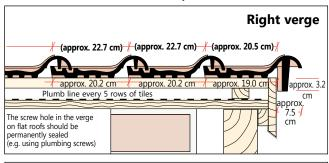
The dimensions for E 58 MAX® are indicated in parenthesis and bold

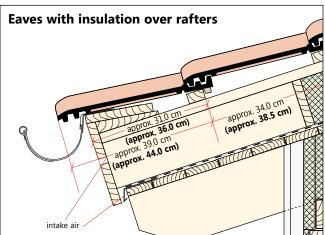


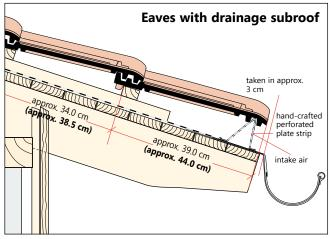

















Not only the design, but also the colours of Erlus ceramic roof tiles are "exclusive". They harmonise with the colours of surrounding roofs.

(Only the colour of the original roof tiles is guaranteed)



Erlus AG Main office

Hauptstraße 106 · D-84088 Neufahrn/NB Tel: +49 (0)8773 18-0 · Fax: +49 (0)8773 18-300

E-Mail: info@erlus.com Website: www.erlus.com

Erlus Logistics Centre Herrenteich

68766 Hockenheim-Herrenteich

Tel: +49 (0)6205 2095-0 · Fax: +49 (0)8773 18-113

GIMA factory Markikofen Girnghuber GmbH

Ludwig-Girnghuber Str. 1 · D-84163 Marklkofen Tel: +49 (0)8732 24-0 · Fax: +49 (0)8732 24-200

E-Mail: verkauf@gima-ziegel.de Website: www.gima-ziegel.de

Erlus Logistics Centre Bassum

Wilh. Detmers-Janssen, haulage Graf-Zeppelin-Ring 19 · 27211 Bassum

Tel: +49 (0)4241 9393-0 · Telefax: 04241 5050

Erlus Logistics Centre Brüggen

Stiegstraße 60 · 41379 Brüggen

Tel: +49 (0)2157 1419-13 · Fax: +49 (0)2157 1419-17

Erlus Logistics Centre Ronneburg

Brunnenstraße 82 · 07580 Ronneburg

Tel: +49 (0)36602 399-18 · Fax: +49 (0)36602 399-75

Erlus Logistics Centre Steinheim Hermann Enderle, forwarding company

Talstraße 2 · 71711 Steinheim-Höpfigheim Tel: +49 (0)7144 21467 · Fax: +49 (0)7144 23066

Erlus AG

Ergoldsbach factory Industriestraße 7 · D-84061 Ergoldsbach

Sales office / Service desk for chimney systems

Tel: +49 (0)8773 18-450, 18-451 Fax: +49 (0)8773 18-455, 18-140

Bernhard tile factory Erlus factory Teistungen

Hundeshagener Str. 3 · 37339 Teistungen Tel: +49 (0)36071 826-23 · Fax: +49 (0)36071 826-22

The following brochure is a translation from the German language. Since differences may occur due to language-based interpretation, we explicitly indicate that only the original German content is binding. When in doubt, the DIN EN 1304 regulation shall always apply.

Copyright notice

© ERLUS AG 2008. All rights reserved. These documents are protected by copyright. They may not be reproduced, modified, distributed in any form or way or saved in a database or other data storage system – either in full or in part – without the prior consent of ERLUS AG.

Any use of these documents without prior consent shall count as a breach of the relevant copyright regulations.

landed over by:			

3808/0/TY/pipr/E58uM-engl./1.2